Private Career Schools: Enrollment

2001 Fast Facts

	Total reported headcount enrollment at Nebraska private career schools was 2,772 in Fall, 2001.
	Full-time students accounted for nearly 91% of total enrollment at private career schools in Fall, 20001, while 9.3% of students were part-time.
	Women comprised 56% of the total headcount enrollment at Nebraska private career schools in Fall, 2001.
	Fourteen percent of students enrolled at private career schools in Fall, 2001 were minority students.
	For more information on private career schools, please refer to : TABLES E1-E5

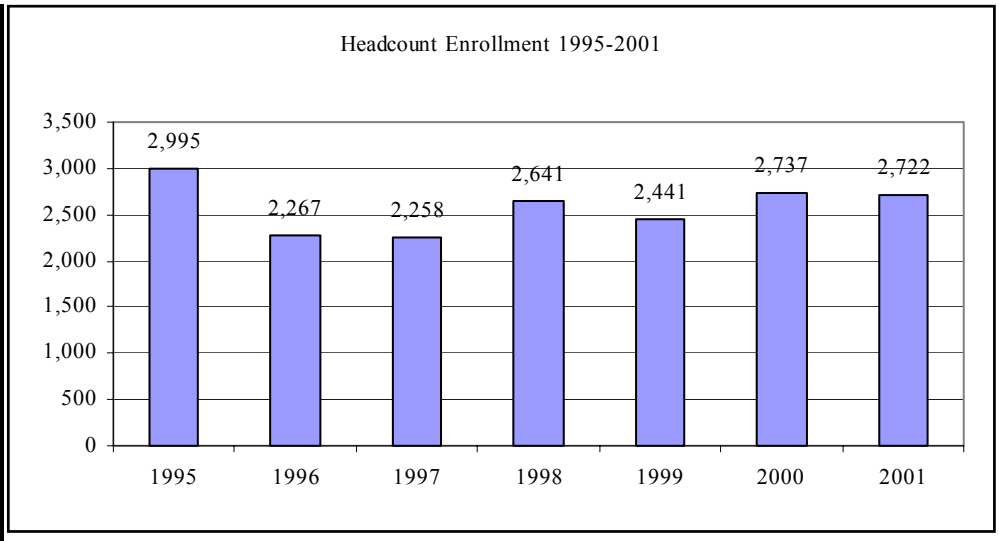

- Sixteen private career schools reported 2001 enrollment data to the Nebraska Coordinating Commission for Postsecondary Education. Total reported headcount enrollment at Nebraska private career schools was 2,722 in Fall, 2001. Headcount enrollment decreased by 0.6% between 2000 and 2001. It is important to note, however, that increases or decreases in private career school enrollments were affected by the reclassification of Bryan School of Nursing as an independent institution for reporting purposes beginning in 2001.
- Seventy-five percent of private career schools reporting Fall, 2001 data enroll only full-time students at their institutions. As a result, part-time students accounted for only 9.3% of enrollments at private career schools in 2001.
- Women comprised 56.4% of all students enrolled at Nebraska career schools while men accounted for 43.6%.
- Fourteen percent of students enrolled at private career schools in Fall 2001 were minority students. Private career schools enrolled a higher percentage of minority students in Fall, 2001 than any other sector of postsecondary education. Of the 381 minority students enrolled at private career schools in Fall, 2000, 70.9% were Black, 17.3% were Hispanic, 8.9% Asian and 2.9% Native American.

Private Career Schools: 2001 Enrollment by Enrollment Status, Gender and Race/Ethnicity

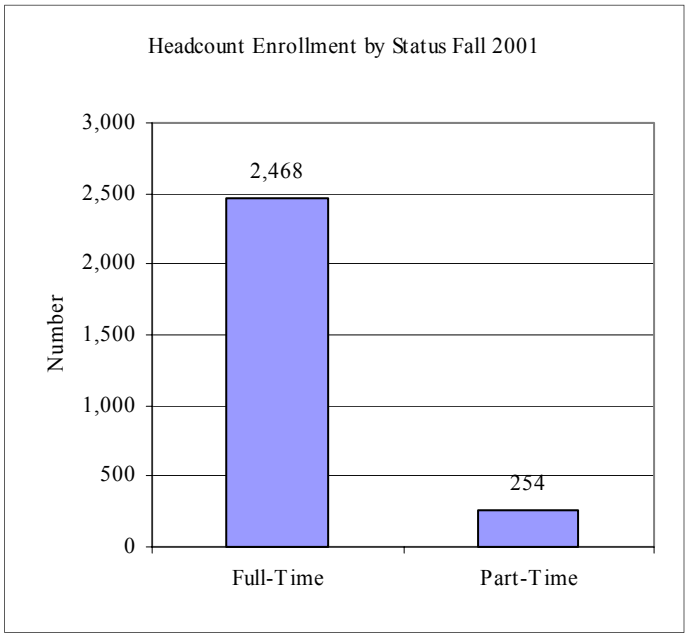

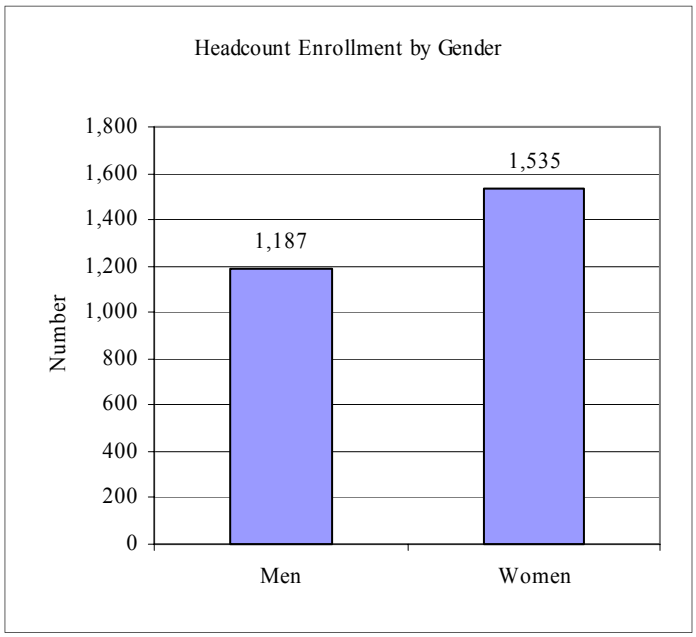

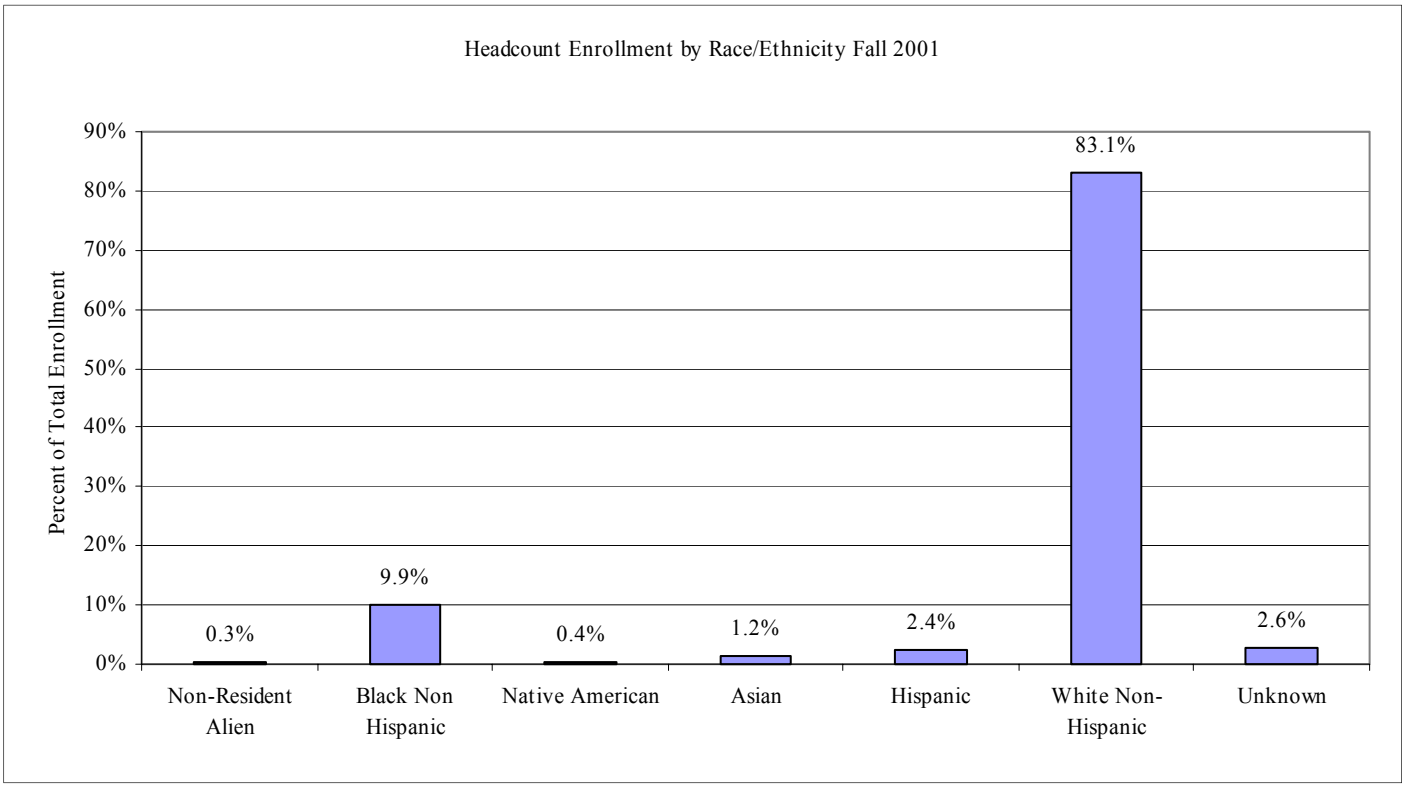

Private Career Schools: Degree Completion

2001 Fast Facts

Nebraska private career schools awarded 1,232 degrees or certificates in 2000-2001.

Women received 64% of all degrees awarded by Nebraska private career schools in 2000-2001.

Minority students received 10.2% of all degrees and certificates awarded by Nebraska private career schools in 2000-2001.

For more information on private career schools, please refer to :

TABLES E1-E5

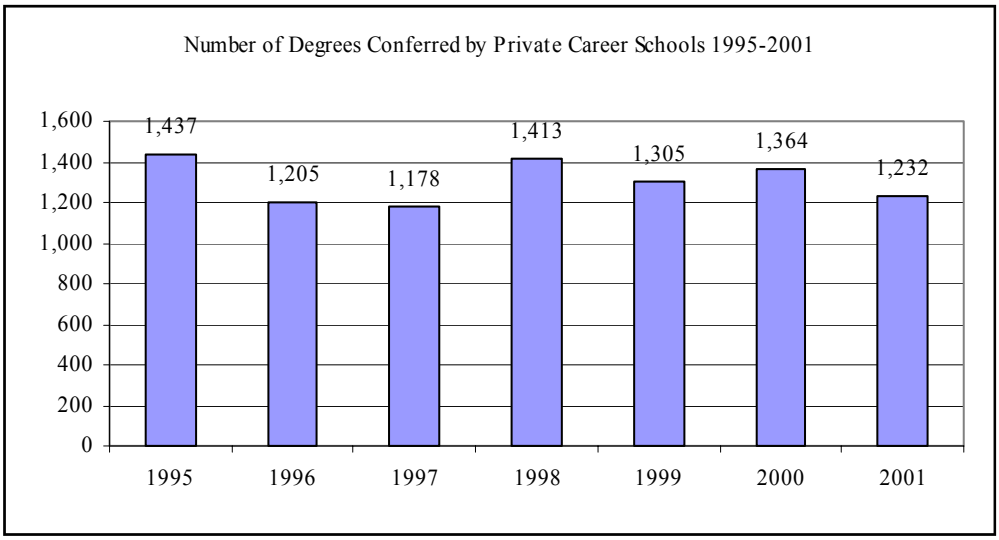

- Sixteen private career schools reported 2000-2001 completion data to the Nebraska Coordinating Commission for Postsecondary Education.

- Nebraska private career schools awarded 1,232 degrees or certificates in 2000-2001. Total reported degrees or certificates awarded at private career schools decreased by 9.7% between 1999-2000 and 2000-2001. It is important to note, however, that increases or decreases in private career school enrollments were affected by the reclassification of Bryan School of Nursing as an independent institution for reporting purposes beginning in 2001.

- Women received 64% of degrees awarded by Nebraska career schools in 2000-2001. Degree awards to male students increased by 8.2% between 2000 and 2001 while degree awards to female students decreased by 17.5% over the same period.

- Black students received 6.9% of degrees and certificates awarded by private career colleges in 2000-2001. Hispanic students received 2.0% of degrees awarded, American Indian students .5%, and Asian students .8%. Overall, minority students were awarded 10.2% of all degrees from private career schools in 2000-2001.
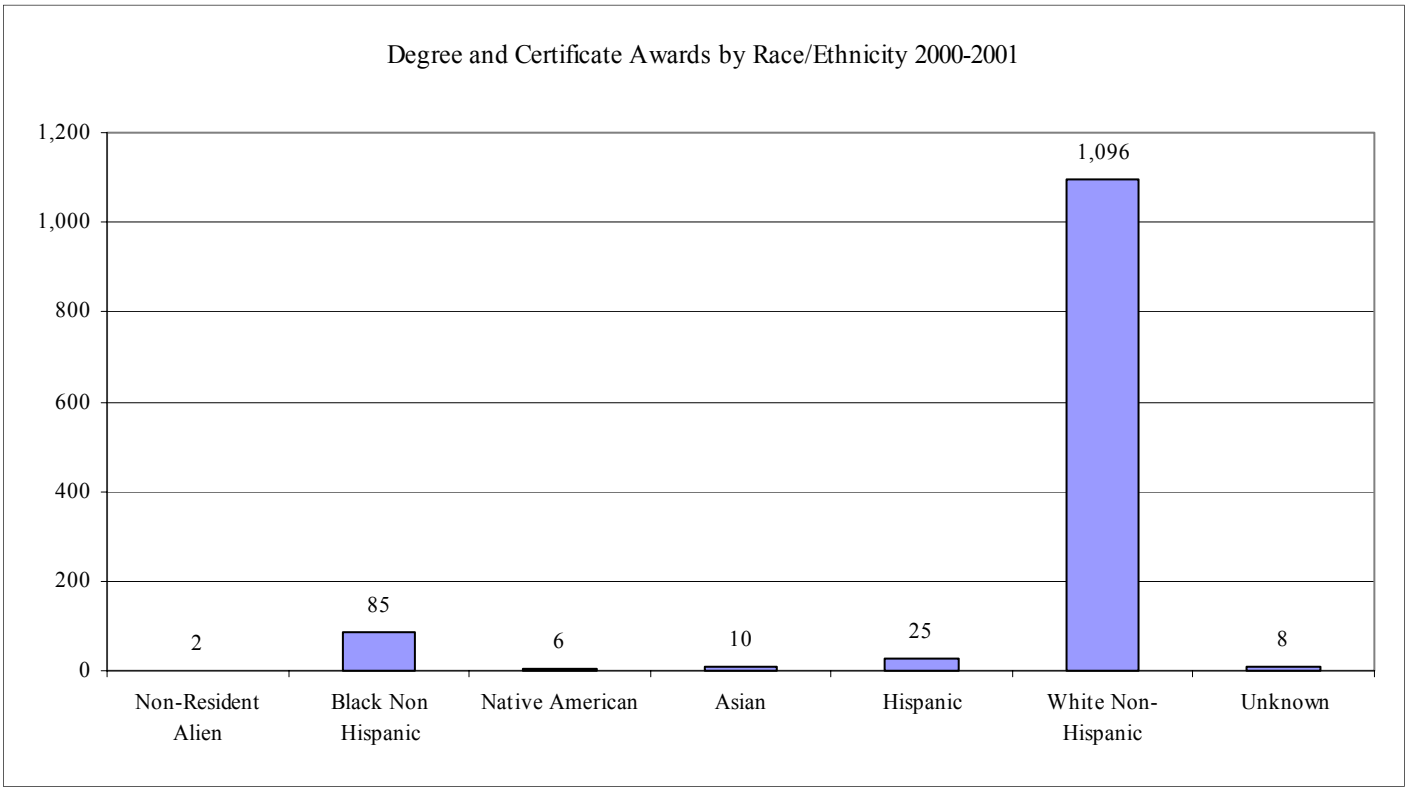
Private Career Schools: 2001 Degree Completions by Gender and Race/Ethnicity